Innovis M280D





Innovis M280D

Discover the magical world of advanced sewing and embroidery featuring Disney characters

- 125 built-in embroidery patterns, including 45 designs featuring Disney characters
- 181 sewing stitches
- High quality performance with compact size
- 3.7" colour LCD touch screen
- USB port for USB flash drive



Enjoy endless enchantment and create keepsakes to last a lifetime







Enhance your creativity with the magic of Disney

The Brother Innov-is M280D is the ideal machine for embellishing your sewing and embroidery projects with the magical Disney touch. Featuring built-in embroidery designs, sewing stitches and embroidery fonts, this machine helps to make all of your creative project wishes come true.



125 embroidery patterns including 45 Disney designs

Choose from a large variety of unique patterns, including 45 embroidery designs featuring your favourite Disney characters! Plus, you can add floral, seasonal and holiday built-in patterns to complete your look. The Innov-is M280D is also compatible with a wide variety of third party designs.





Here are just some of the easy-to-use functions:



Advanced needle threading system



Adjustable thread tension



7 Point Feed




Free arm



Convenient controls



Colour LCD touch screen



Built-in font styles



Super bright LED light



Bobbin winding system



100 x 100 mm embroidery area



Drop-in Bobbin



USB Port





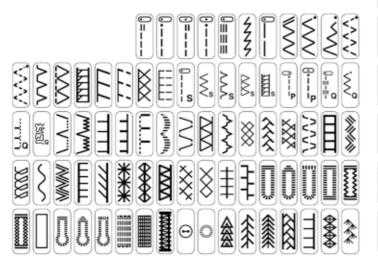



Features	Benefits

Advanced needle threading system	No more stress when threading. Follow the thread guide, and use the needle threader lever with one finger.
Convenient controls	For ease of use, all operating buttons are on one convenient panel - thread cutter, needle position up/down, Start/Stop function.
Colour LCD touch screen	Manage all the functions with a simple touch of the easy-to-read 3.7" colour LCD high resolution display (432 x 240 pixels). Includes icons and 15 languages.
Built-in font styles	10 built-in font styles make it easy for you to personalise all your sewing and embroidery projects.
Super Bright LED Light	A bright, but gentle on the eye light, makes it easier to work on dark fabrics.
Bobbin winding system	Quick and easy way to wind lower thread! Just load the bobbin on the winder and the thread guide will show you which way to go.
100 x 100 mm embroidery area	Just set the embroidery unit and frame, select the pattern and you are ready to embroider. Additional frames are also available separately.
USB Port to import designs	Just insert a USB flash drive and load your embroidery design directly to the machine.
Combine embroidery patterns	Several designs can be embroidered together by combining patterns and pressing the "Add" button on the screen.
Quick-set bobbin	Just drop in a full bobbin and you are ready to go. The Innov-is M280D has a lower bobbin sensor which will warn you when the bobbin is running low. Also it is equipped with an upper thread sensor.
125 embroidery patterns included	Choose from a variety of sophisticated patterns including 45 unique embroidery designs featuring your favourite Disney characters.
Built-in embroidery frame patterns	14 stitch types can be combined with 10 different frame shapes, such as a circle or a square.
Editing on the screen	Powerful editing features include the layout, pattern rotation in 1°, 10° and 90°, mirror imaging and scaling between 90 - 120%.
Automatic thread cutter	Cuts upper and lower thread automatically with the touch of a button.
181 sewing stitches	Choose from 181 stitches built into the machine, giving you unlimited creativity. Also includes 10 one step buttonhole styles.
4 lettering styles (sewing)	Add different lettering styles for labels and monograming projects.
My Custom Stitch	Design your own stitch patterns or edit and change the built-in template designs and save for future use.
Drop feed lever	Easy-to-switch lever to drop feed dogs for free motion embroidery and quilting.
Slide speed	Adjusts speed from slow to fast. This can also be set to alter stitch width whilst sewing for zig-zag stitches.
Needle stop position	Select whether the needle should be up or down when the machine stops. Useful for turning fabric, sewing corners or joining quilt pieces.
Hard case	Carefully protects the machine when not in use.
Automatic reverse/ reinforcement stitch	The machine automatically sews reverse/reinforcement stitches at the beginning and end of sewing.
Mirror imaging	For more stitch variety use this function to create a mirror image of your stitch pattern.
Repeated single sewing	Choose whether the stitch pattern will be sewn once or repeatedly.
Combining stitches	Create your own stitch patterns by combining different stitches.
7 Point Feed	Provides a smooth feeding action and superior stitch quality on any weight of fabric.
Snap-on presser feet	Quickly and easily change presser feet.

Sophistication with every stitch

Choose from 181 utility, decorative and satin stitches. Plus, select from 10 one-step buttonhole styles to make sewing exciting and fun.





Brother Innov-is M280D includes

- Zigzag foot "J" (on machine)
- Monogramming foot "N"
- Overcasting foot "G"
- Zipper foot "I"
- Blind stitch foot "R"
- Button fitting foot "M"
- Buttonhole foot "A"
- Embroidery foot "Q"
- Needle set
- Twin needle
- Bobbin (on machine)
- Pre-wound bobbin (4) (60 weight white embroidery bobbin thread)
- Bobbin clip (4)
- Seam ripper
- Scissors
- Cleaning brush
- Eyelet punch
- Screwdriver
- Disc-shaped screwdriver
- Extra spool pin
- Spool cap (large)
- Spool cap (medium) (on machine)
- Spool cap (small)
- Thread spool insert (mini king thread spool)
- Spool net
- Bobbin case (on machine)
- Foot controller
- Embroidery frame set (medium) 10 cm $(H) \times 10 \text{ cm } (W)$ (4 inches (H) × 4 inches (W))
- Accessory bag
- Hard case • Grid sheet set
- Operation Manual
- Quick Reference Guide
- Embroidery Design Guide

Optional accessories



Embroidery USB Library

Hundreds of fabulous embroidery patterns to choose from!



PE-Design Software

offer powerful features to suit both beginners and



Embroidery frame "S"

One oval embroidery frame that allows to embroider in a size of 60 x 20 mm, 47 x 25 mm or 27 x 33 mm.

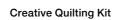


Embroidery frame 170 x 100 mm

Allows you to embroider even larger designs.



Brother's PE-Design 10 and PE-Design Plus2 professionals alike.



- Wide table
- Free motion guide grip
- Stitch guide
- Quilter for foot holder
- · Open toe walking foot
- 1/4" piecing foot with guide



Creative Sewing Pack

Includes 5 kinds of useful sewing feet:

- F002N Narrow hem foot (7 mm)
- F004N Concealed zipper foot
- F005N Quilting/embroidery foot • F021N - Braiding foot
- F067 Piping foot





Download Brother "Support Center" App to your smartphone or tablet for additional support including instructional videos.







For the full range of accessories available see www.brothersewing.eu

Contact:



Brother Sewing Machines Europe GmbH Im Rosengarten 11, 61118 Bad Vilbel, Germany www.brothersewing.eu